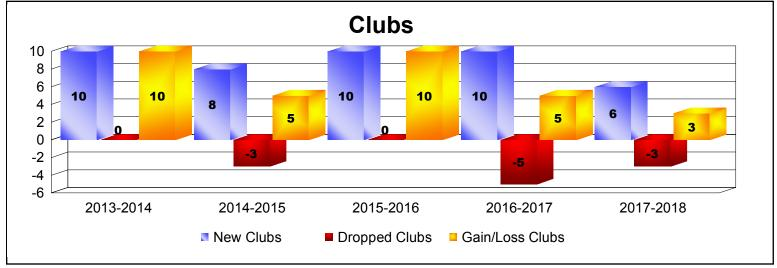
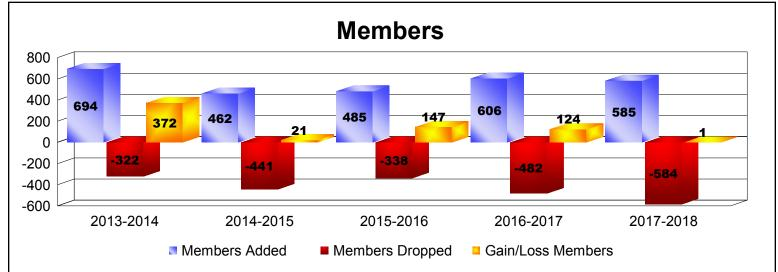
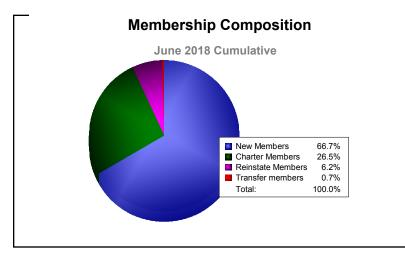
District 404 B2

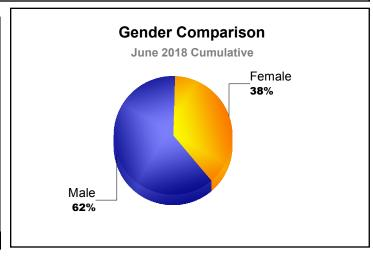
As of June 2018 Cumulative

Year	New Clubs	Dropped Clubs	Gain/ Loss Clubs	New Members	Charter Members	Reinstate Members	Transfer Members	Total Member Added	Total Members Dropped	Gain/ Loss Members
2013-2014	10	0	10	376	277	39	2	694	-322	372
2014-2015	8	-3	5	246	185	29	2	462	-441	21
2015-2016	10	0	10	246	219	18	2	485	-338	147
2016-2017	10	-5	5	367	215	16	8	606	-482	124
2017-2018	6	-3	3	390	155	36	4	585	-584	1
Average	9	-2	7	325	210	28	4	566	-433	133









MBR0065 Page 1 of 1 8/27/2018 9:25:09AM